

## CITY HATCHBACK



## NEVER LET RULES LIMIT YOU

AVERAGE
DULL
FOLLOWERS
ORDINARY

It's time to step up your game and stand out from the rest. Do whatever it takes. Go where no one dares to. Call your own shots. You know no boundaries.





## POWER RETRACTABLE DOOR MIRRORS WITH TURNING LIGHTS

Adjustable door mirrors positioned close to the driver to ensure better visibility at



## LED FOG LIGHTS WITH GARNISH

Stylish bold design enhances your presence

## FRONT GRILLE

Cutting-edge glossy black grille creates a fearless look that makes a statement.





## AUTO LED DAYTIME RUNNING **LIGHTS & LED HEADLIGHTS**

Smart and sharp light concept design that exudes a daring character from day to night.





## 16" DUAL-TONE ALLOY WHEELS

Make an impression with a multi-spoke, dual-tone wheel design.

## REAR TAILGATE SPOILER & LED REAR COMBI LIGHTS

Turn heads with a sporty rear tailgate spoiler and stunning rear to side tail light design.

# PERFORMANCE, UNLIMITED

Stay on top of the game with a powertrain that knows no boundaries. A fun driving experience with performance driven by unrivaled torque power. Highest Torque In Its Class

253Nm

## 1.5L SPORTS i-MMD e:HEV POWERTRAIN

Expect an exhilarating class-leading torque performance of 253Nm from the powertrain. Stand out and be ahead of the rest.



## **PUSH START BUTTON**

Activate your City Hatchback with just the push of a button. Boldly outlined with a glowing red ring for a burst of energy.



## DECELERATION SELECTOR PADDLE

Control is in your hands. Slow down on downhill roads and conquer corners effortlessly with this advanced feature.



Power up your car in style. This smart first-in-class feature allows you to cool down your car and warm up your engine from a distance.

**REMOTE ENGINE START** 



## SPORTS PEDAL

Sporty polished metal-plated finishing pedals with lower angle placement for less fatigue driving.

# STYLE, UNLIMITED Take a closer look. The trendsetting interior features red stitching and state-of-the-art technology.



## **ELECTRIC PARKING BRAKE**

Drive and come to a stop effortlessly with a flick or press of the electric parking brake.



## 7" TFT METER

Take the wheel with confidence. View various driving and car information with ease from a large set of twin lens meters displays.

## STYLISH RED-STITCHED ULTRASUEDE®^ SEATS

Elevate comfort on plush seats with striking red stitching for enhanced sportiness.



## 8" DISPLAY AUDIO

Complement the City Hatchback's hip attitude with an advanced display audio system. Apple CarPlay™ and Android Auto™\* smartphone mirroring lets you easily access navigation and entertainment apps at your fingertips.





## **REAR AIR CONDITIONING** VENTILATION

Making a debut in the City Hatchback, this class-leading feature lets your passengers experience cool comfort in the back seat.



## MODERN AND SPACIOUS CABIN

Stun the rest with the trendsetting interior design and indulge in elevated comfort.



## **LEATHER** GEAR BOOT

Premium leather<sup>^</sup> gear boot that features red stitching for a sporty vibe.



## **AUTO AIR CONDITIONING**

Comfort and convenience is not optional. Set the optimum temperature in the car for you and your passengers.





## **UTILITY MODE**

Adventure comes in all sizes. Flatten both rear seats and expand your boot to accommodate bulky items.



## LONG MODE

No space for long items? Recline the front passenger seat and lower the rear seat to make room for lengthy items.



## **REFRESH MODE**

This is no ordinary car seat configuration. Transform your front seats into a comfortable lounge-like setting.



## **TALL MODE**

Tall items? Flip the rear seats up to create more floor to ceiling space for items like plants and furniture.

## SENSES, UNLIMITED

Equipped with Honda SENSING, the most complete advanced safety technology in its class that reduces the likelihood of collisions by actively and passively protecting you on every journey.

## Honda SENSING

in conducive weather and visibility conditions. Keep the camera clean and unobstructed for optimum performance. Despite the capabilities of Honda SENSING, drivers remain responsible for safely operating the vehicle and avoiding collisions. Drivers should always keep their hands on the steering wheel and be in control of their driving behaviour at all times

Actual model, features and specifications may vary in detail from images shown. Features and specifications are subject to change without prior notice.



## LANE DEPARTURE WARNING

The steering wheel vibrates and notifies you to fix your path when you go off lane without



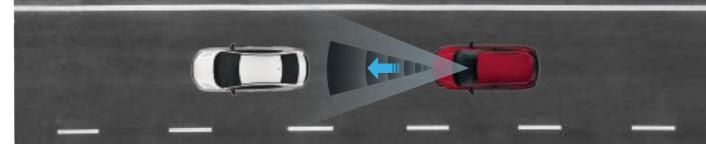
## **FORWARD COLLISION WARNING**

When there is a risk of collision with the car ahead, you will receive smart audio and visual alerts.



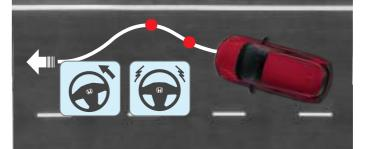
## **COLLISION MITIGATION BRAKING SYSTEM**

Brakes are intuitively applied to slow down or stop the vehicle should there be a risk of an accident



## ADAPTIVE CRUISE CONTROL


Cruise consistently as you maintain a fixed speed and safe distance with the car ahead of you.



## **ROAD DEPARTURE MITIGATION**

An automatic warning and guide to align your steering and apply the brakes if your car veers too close to the edge of the road.





## **AUTO HIGH BEAM**

Automatically switch from high to low beam when the preceding or oncoming car's light source is detected at night.



LANE KEEP ASSIST SYSTEM

middle of the lane.

If you leave the lane unintentionally, an intelligent

alert and correction aligns your vehicle to the

# **Honda LaneWatch** A class-leading feature that allows you to change lanes safely with an unobstructed side view. Actual model, features and specifications may vary in detail from images shown. Subject to change without prior notice.





## **MULTI-ANGLE REAR**



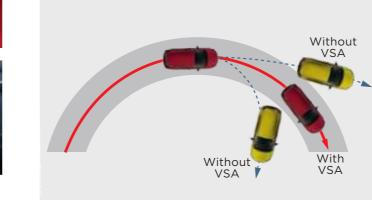
## SAFETY, UNLIMITED

Drive with confidence, knowing you're in good hands. Smart and reliable advanced features keep you safe on the road.



## **HILL START ASSIST (HSA)**

Release your brakes with confidence, your car won't roll backwards on a hill.



## **VEHICLE STABILITY ASSIST (VSA)**

Lessen understeers and oversteers for smooth cornering with this advanced safety technology.



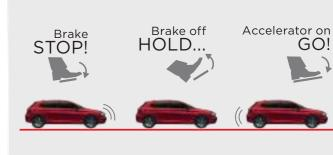
## **EMERGENCY STOP SIGNAL (ESS)**

Alert other drivers of sudden braking with rear brake lights and hazard lights that automatically light up.




## **ISOFIX I-Size Type**

Give yourself peace of mind by keeping your little ones safe on board with attachment points that meet international safety standards.



## **AUTO BRAKE HOLD (ABH)**

Ease the stress and fatigue of traffic jams with the assisted 'brake holding function'.



## G-FORCE CONTROL (G-CON)

Controls the impact energy (G-Force) during a collision to lessen injuries to passengers.

# A EOLLOWER

Be unique and never blend with the crowd. Honda Genuine and Authorised Accessories are designed for an extraordinary look.



**NEVER** 



**MODULO PACKAGE** 



FRONT UNDER SPOILER





SIDE UNDER SPOILER



TAILGATE SPOILER

URBAN **PACKAGE** 





**REAR PANEL LINING COVER** 



**ILLUMINATED SIDE STEP** 



**FOOT LIGHT** 

UTILITY **PACKAGE** 



**CARGO TRAY** 

**DOOR VISOR** 



TRUNK ORGANISER



**SUN SHADE** 



REFLECTIVE FILM

**PROTECTION PACKAGE** 



ULTRA WINDOW COATING



ULTRA GLASS BODY COATING



	TINT FILM PACKAGE
RISED W LM 🌣	Ray Barrier 4 + Ray Barrier 6 + Ray Barrier 4 Black P Ray Barrier 6 Black P
_/_	*Total Solar Energy Rejection

DIGITAL VIDEO RECORDER (DVR) 60% 60% Pearl 62% on (% reflects

Honda RECOMMENDED

Actual model, features and specifications may vary in detail from images shown. Features and specifications are subject to change without prior notice. Parts are subject to availability.

## **SPECIFICATIONS**

ТҮРЕ		1.5L	1.5L e:HEV					
GRADE	S	E	V	V-SENSING	RS			
ENGINE		'	'	'				
Engine Type		4 Cylinder, 16 Va		4 Cylinder, 16 Valve, DOHC i-VTEC (Atkinson Cycle)				
Displacement (cc)	1,498							
Fuel Supply System	Electronic Fuel Injection (PGM-FI)							
Max Power [PS (kW) @ rpm]		121 (89	Engine: 98 (72) @ 5,600 - 6,400 Motor: 109 (80) @ 3,500 - 8,000					
Max Torque [Nm (kg-m) @ rpm]		145 (14.8	Engine: 127 (13.0) @ 4,500 - 5,000 Motor: 253 (25.8) @ 0 - 3,000					
TRANSMISSION								
Transmission Type	Continuous Variable Transmission (CVT)				Electric Continuous Variable Transmission (e-CVT)			
PERFORMANCE								
Maximum Speed (km/h)	195 194			194	175			
Acceleration [0 → 100 km/h (secs)]	10.7			9.7				
Fuel Consumption (L/100km)	5.6				3.6			
STEERING SYSTEM								
Туре	Electric Power Steering (EPS)							
Turning Radius at Body (m)	5.0							
SUSPENSION SYSTEM								
Front	MacPherson Strut							
Rear	Torsion Beam							
BRAKE SYSTEM								
Front	Ventilated Disc							
Rear	Drum				Solid Disc			
Parking Brake	Hand Brake Lever				Electric Parking Brake			
TYRES & WHEELS								
Alloy Wheels	1	5"		16"				
Tyre Size	185/60R15			185/55R16				
Spare Wheel	15"				Temporary Repair Kit			
DIMENSIONS								
Length x Width x Height (mm)		4,345 x 1	4,349 x 1,748 x 1,488					
Wheelbase (mm)		2,600						
Tread Front/Rear (mm)		1,49	1,495/1,485					
Curb Weight (kg)	1,141	1,142	1,151	1,152	1,249			
Boot Capacity Rear Seat Up (Litre)	289							
Boot Capacity Rear Seat Down until Window/Roof (Litre)	841/1,189							

## Honda City Hatchback 1.5L Petrol



Ignite Red Metallic

(R-575M)



Platinum White Pearl

(NH-883P)





Lunar Silver Metallic

(NH-830M)



Meteoroid Gray Metallic

(NH-904M)



(NH-731P)





(R-575M)



Platinum White Pearl

(NH-883P)

Honda City Hatchback 1.5L e:HEV



Meteoroid Grav Metallic (NH-904M)

## **MAJOR EQUIPMENT**

TYPE	1.5L Petrol 1.5L e:HEV					TYPE
GRADE	S	E	v	V-SENSING	RS	GRADE
EXTERIOR		AUDIO				
Headlights	Projector	Halogen		LED		Audio System
Auto Headlights	-	-	•	•	•	Apple CarPlay™ &
Daytime Running Lights			Apple CarPlay™ & Android Auto™ Connectivity*			
Front Fog Lights	-	-	LED			USB Port
Side Mirrors with Turning Lights	•	•	•	•	•	Hands-Free Telephone (HFT)
Outer Door Handle				Speakers		
Tailgate Spoiler	•	•	•	•	•	Bluetooth
Rear Combi Lights			SAFETY & SECURITY			
Antenna			Dual Front SRS Airbags			
INTERIOR & CONTROL	Side Airbags					
Remote Engine Start	-	•		•	•	Side Curtain Airbags
Smart Entry with Push Start Button	•	•	•	•		Driver Seatbelt Reminder
Paddle Shift	-	•		•	-	Assistant Seatbelt Reminder
Deceleration Selector Paddle	-	-	-	-		Rear Seatbelt Reminder
Cruise Control	-	•	•	•		ISOFIX I-Size Type
ECON Button	•	•	•			Auto Door Lock
Meter Cluster	Analogue & Digital 7" TFT Meter					Vehicle Stability Assist (VSA)
Air Conditioning	Manual	Manual Single Auto				Anti-lock Braking System (ABS)
Rear Air Conditioning Ventilation	-	-	_	_	•	Electronic Brake Distribution (EBD)
Steering Wheel	Urethane			Leather^		Brake Assist (BA)
Gear Knob Type	Urethane		Leather <sup>^</sup>			Auto Brake Hold (ABH)
Upholstery	Fabric		Leather^		Half Leather^	Hill Start Assist (HSA)
ULTRA Seat	•	•		•		Emergency Stop Signal (ESS)
Steering Wheel Switch Audio Control	•	•		•		Reverse Sensors
Pedal Pad Type	Normal Sport				Reverse Camera (Rear Wide)	
Power Adjustable Door Mirror	•	•		•		Honda LaneWatch Camera (LWC)
Power Retractable Door Mirror	•	•	•	•	•	Honda SENSING (FCW, CMBS, LDW, LKAS, RDM, ACC, AHB)
Center Console with Armrest	•	•	•	•	•	Honda CONNECT (Safety Security Convenience)

Standard

Actual model, features and specifications may vary in detail from image shown. Subject to change without prior notice. Colours are subject to stock availability. \*Android Auto™ will be available upon official launch of the service in Malaysia.

## **Honda Service Package**











Unlimited Mileage.##



2 2 2 Multi-angle Authorised Dealer:

1.5L Petrol

2

4

•

Standard

Audio

4

•

(Safety, Security, Convenience)

Security Alarm with Immobiliser

E V V-SENSING

2

•

•

•

•

8" Display Audio

2

8

•

•

•

1.5L e:HEV

2

8

•

•

•

<sup>^</sup>Combination Leather

<sup>&</sup>quot;Terms and conditions apply. "" Applicable for RS variant only.



## NEVER LET RULES LIMIT YOU.

